

# CENTRAL SANTA MONICA BAY

# REVIEW OF DISADVANTAGED COMMUNITY BENEFITS

Tuesday, February 22, 2022





## Purpose

Review the "Interim Disadvantaged Community Programming Guidelines."



- 2. Explore the location of awarded projects and current projects under consideration in relation to disadvantaged communities.
- 3. Inform WASC decision-making regarding direct benefits to disadvantaged communities.
- 4. Inform WASC decision-making regarding community engagement and support.

# Takeaway

 This slide deck is a resource for the WASC to reference when reviewing Round 3 projects.

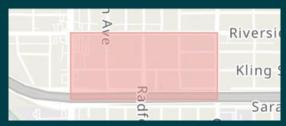
# Interim Disadvantaged Community Programming Guidelines

	an Water Program advantaged Community Policies in the Regional Program	CLEAN
CONTENTS		
Purpose		1
Disadvantaged Cor	mmunity Benefit Policies in the Safe, Clean Water Program	2
Key Definitions		2
Other Provision	8	3
Regional Program	Guidance for Interpreting "Disadvantaged Community Benef	fit"3
Relevant inform	nation in the Project Module	4
Consideration for	"Direct Benefit" Determination	s
Inglewood Exam	nple:	6
Community Sup	pport	7
WASC Tools and St	trategies	8
Long Term Vision f	for Disadvantaged Community Benefits	9
Purpose		
related to providing achieving the outcome to disadvantaged of the control of the	e in the Regional Program reveals that aspects of Safe, Clean ng Disadvantaged Community Benefits require further guidat comes sought. The SCWP emphasizes investments that produ communities. Complying with the Disadvantaged Community ex, and asserting what benefits accrue to which communities	nce to better support uce benefits in or directly y Benefit policy in the
other funding prog the many challeng	he District Program is developing a study which, among man grams that direct investment in disadvantaged communities ges that remain when seeking to implement the SCWP policy. currently expected in the Spring of 2022, in support of Storms	have worked to overcome . That study will inform

Available on the website under "Regional Program" safecleanwaterla.org/regional-program-2/

## Program Definitions

"'Disadvantaged community' means a census block group that has an annual median household income of less than eighty percent (80%) of the Statewide annual median household income (as defined in Water Code section 79505.5)." (Section 16.03(H))



Example of a Census Block Group in the ULAR

"'Disadvantaged Community (DAC) Benefit' means a Water Quality Benefit, Water Supply Benefit, and/or Community Investment Benefit located in a DAC or providing benefits directly to a DAC population." (Section 16.03(1))

"Water Quality Benefit"



"Water Supply Benefit"



"Community Investment Benefit"



# **CSMB Disadvantaged Community Allocation**

To date, the CSMB SIPs have met and exceeded required investment in disadvantaged communities.

DISADVANTAGED COMMUNITY (DAC) ALLOCATION		
Required DAC Ratio	50%	
Required Funding for DACs FY21-26 (110%)	\$ 28,988,114	
Funding Allocated for DACs FY21-26	\$ 31,093,162	

Source: CSMB 21-22 SIP

## **SCW DAC Policy Reminder:**

Provide Disadvantaged
Community Benefits that are
≥110% of the ratio of the
disadvantaged community
population to the total
population in the Watershed
Area. (Section 18.04 (J))

## Projects provide a Disadvantaged Community Benefit if:

1. Any of the construction effort is <u>within</u> a census block group designated as a disadvantaged community

OR

None of the construction effort is within a census block group designated as a disadvantaged community BUT it provides a "direct benefit" to a census block group designated as a disadvantaged community.

## What Counts as a "Direct Benefit?"

Whether a Project provides a "direct benefit" will be a decision made by WASCs on a project-by-project basis, considering:

- · the goals of the SCWP,
- · the benefits provided to the community by each Project, and
- the area within which those benefits will be felt.

## How Can you as a WASC Validate Direct Benefits?

Hearing from community members is the best way to validate a direct benefit.

#### Other Possible Considerations:

#### Adjacency:



Some projects are near disadvantaged block groups.

#### **External Datasets:**




Other Census data (<u>DWR DAC</u> <u>Mapping Tool</u>)



<u>CalEnviroScreen</u> <u>4.0</u>

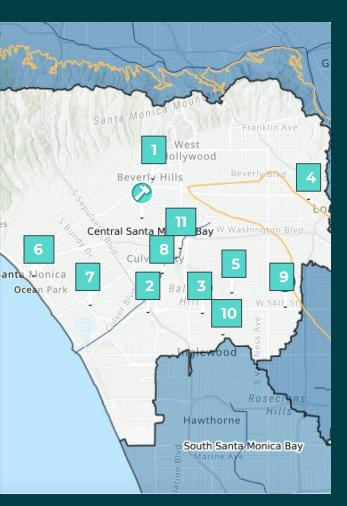


LA County RPOSD <u>Park</u> <u>Needs Assessment</u>



IRWM DAC Involvement
Program Greater LA County
Needs Assessment

# SUMMARY OF PROJECTS FUNDED



#	Project	DAC Benefit	In DAC Block Group
1	Beverly Hills Burton Way Green Street (IP)	No	No
2	Culver City Mesmer Low Flow Diversion (IP)	No	No
3	Ladera Park Stormwater Improvements (IP)	No	No
4	MacArthur Lake Rehabilitation Project (IP)	Yes	Yes
5	Monteith Park and View Park Green Alley (IP)	Yes	No
6	Sustainable Water Infrastructure Project (IP)	No	No
7	Washington Blvd Stormwater Diversion (IP)	No	No
8	Ballona Creek TMDL (IP)	No	No
9	Slauson Connect Clean Water Project (IP)	Yes	Yes
10	Edward Vincent Jr Park (TRP)	Yes	No
11	Syd Kronenthal Park (TRP)	Yes	No

# SUMMARY OF PROJECTS UNDER CONSIDERATION

## DAC Benefits Framework

## 3 "Buckets"

Projects Located <u>Within</u> a 2018 Disadvantaged
Census Block Group
(thus expressly benefit a
DAC)

Projects NOT Located

<u>Within</u> a 2018

Disadvantaged Census

Block Group and NOT

Claiming a DAC Benefit

Projects NOT Located

Within a 2018

Disadvantaged Census

Block Group but ARE

Claiming a DAC Benefit









# Submitted 22/23 Projects Located <u>Within</u> a 2018 Disadvantaged Census Block Group

<u>Suggested Action:</u> None. If implemented, expressly provide disadvantaged community benefits according to Safe, Clean Water Program Guidelines

Lead: LASan

Funding Requested: \$8.4 M



Located within 2018 DAC Census Block Group?	Yes
Does application claim DAC benefit?	Yes
CalEnviroScreen Score	79th

Provides direct disadvantaged community benefit according to SCWP guidelines





## Angeles Mesa Green Infrastructure Corridor Project - Parks Need

PARK NEED CATEGORY W Adams Blvd (187) Very High High Rancho Cienega Sports Ctr. W Jefferson Blvd Moderate Low Very Low No Population Area within 1/2 mile walk of a park Jim Gilliam **HOW MANY PEOPLE NEED** PARKS? **Angeles Mesa** Park Norman O. Houston Park W 48th St 18,219 (22%) Van Ness Rec Ctr. W Slauson Ave 28% 27,477 (34%) 28% South Victoria Avenue Park W Centinela Ave Centinela Ave 22,083 (27%) 17% 13,555 (17%) W Florence Ave Los Angeles Study State Rteg, (42) County Area

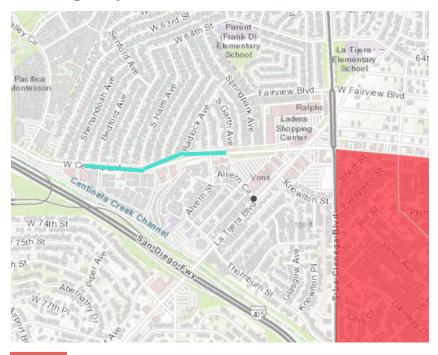
Park Need: Moderate - High



# Submitted 22/23 Projects NOT Located Within and NOT Claiming Benefits to a Disadvantaged Census Block Group

<u>Suggested Action:</u> None. No further assessment required by WASC regarding disadvantaged community benefit.

**Lead:** LA County Public Works **Funding Requested:** \$500,000

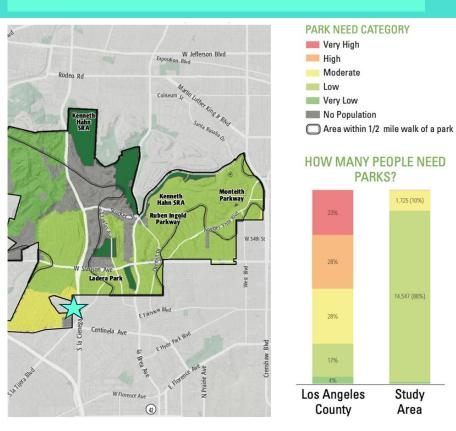


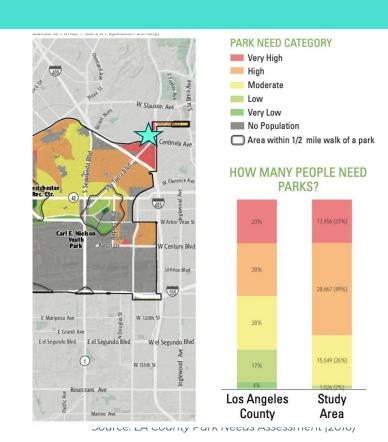
Located within 2018 DAC Census Block Group?	No
Does application claim DAC benefit?	No
CalEnviroScreen Score	47th

No direct benefit to a disadvantaged community claimed by applicant.

Disadvantaged community census block groups (2018)

## Park Need: Moderate - Very High





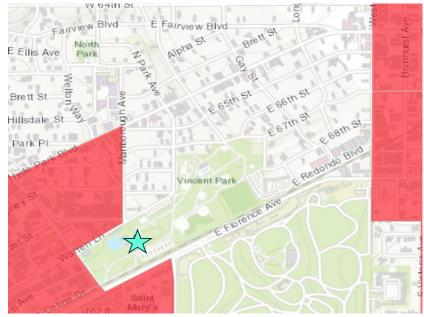


# Submitted 22/23 Projects NOT Located Within and ARE Claiming Benefits to a 2018 Disadvantaged Census Block Group

**Suggested Action:** Up to the WASC's discretion to validate whether these projects would provide direct benefit to disadvantaged communities if implemented.

**Lead:** City of Inglewood

Funding Requested: \$4.27 M



l
Disadvantaged

Disadvantaged	community	concus block	aroune	(ลเกรา
Disadvantaged	community	r census block	groups	20101

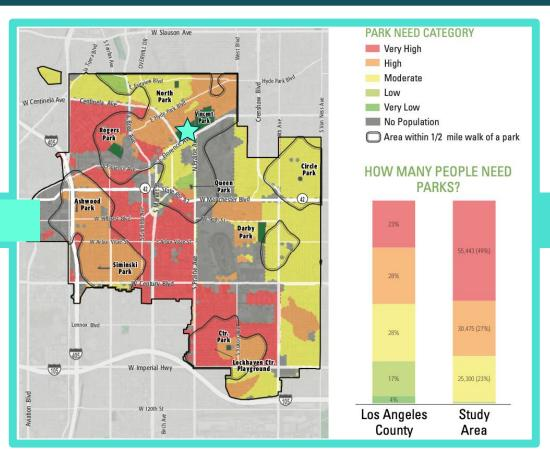
Located within 2018 DAC Census Block Group?	No
Does application claim DAC benefit?	Yes
Distance to nearest DAC (mi)	0
CalEnviroScreen Score	87th

### **DAC Benefits Described in Application:**

- Adjacent DAC block groups will benefit from enhanced park and improved public health from decreased pollution.
- Located in Inglewood, a census designated DAC
- Water quality benefits to downstream DACs

WASC to validate direct benefit to a disadvantaged community.

Park Need: Moderate - High



**Lead:** Los Angeles Community College District & BuildLACCD **Funding Requested:** \$399,967



Disadvantaged community census block groups (2018)

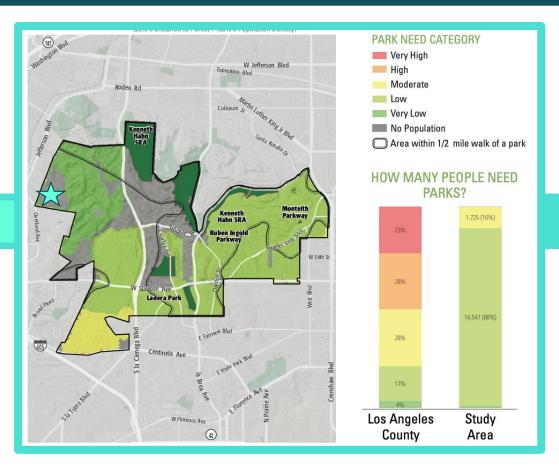
Located within 2018 DAC Census Block Group?	No
Does application claim DAC benefit?	Yes
Distance to nearest DAC (mi)	1.25
CalEnviroScreen Score	48th

#### **DAC Benefits Described in Application:**

- West Los Angeles College serves the disadvantaged communities near its campus
- Based on LACCD records, approximately 55.2% of WLAC students received the College California College Promise Grant (CCPG), which is qualified for on the basis of income.

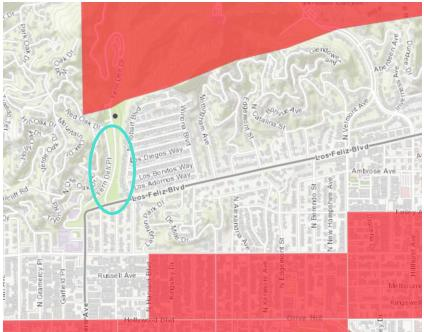
WASC to validate direct benefit to a disadvantaged community.

Park Need: Very Low



## Fern Dell Restoration and Stormwater Capture Project - DAC Summary

**Lead:** Friends of Griffith Park **Funding Requested:** \$300,000



Located within 2018 DAC Census Block Group?	No
Does application claim DAC benefit?	Yes
Distance to nearest DAC (mi)	0.55
CalEnviroScreen Score	40th

### **DAC Benefits Described in Application:**

- Located within .55 miles of a DAC
- Located less than 0.5-miles of the LA Metro Red Line.
- Enhance recreation & gathering spaces at a free of charge space.

Disadvantaged community census block groups (2018)

WASC to validate direct benefit to a disadvantaged community.

## Fern Dell Restoration and Stormwater Capture Project - Parks Need

Park Need: Low

